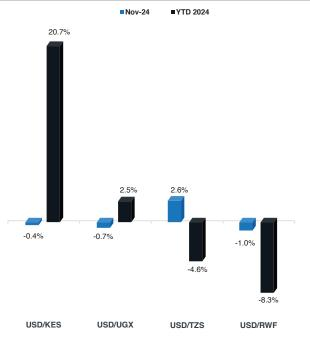
Sanlam Investments East Africa Limited

Global Markets Dashboard

	Nov-24	YTD 2024	12 Months
MSCI World	4.5%	20.2%	37.6%
MSCI Emerging Markets	-3.7%	5.4%	17.9%
Oil-Light Crude	-0.3%	-5.3%	-16.6%
Gold	-3.7%	28.1%	33.2%

Source: Bloomberg. Returns are in US Dollar.

Regional Currency Performance



Source: Central Bank of Kenya, Bank of Uganda, National Bank of Rwanda & Bank of Tanzania

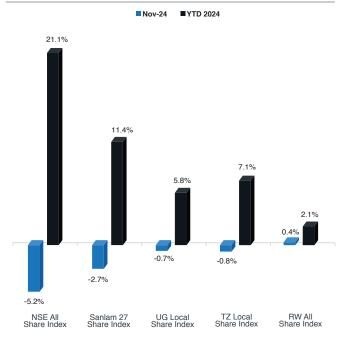
Regional Inflation & Key Interest Rates for November 2024

	Kenya	Uganda	Tanzania	Rwanda
Inflation Rate (latest)	2.8%	2.9%	3.0%	2.5%
Central Bank Rate	12.0%	9.8%	6.0%	6.5%
91 Day Treasury Bill	11.3%	11.7%	5.9%	7.1%
1 Year Treasury Bond Yield	12.5%	15.3%	12.8%	7.5%

*Rwanda and Tanzania inflation as at October 2024

Source: Kenya, Uganda, Rwanda, and Tanzania National Bureau of Statistics & Bloomberg Rates are in respective local currencies.

Regional Stock Market Performance



Source: Nairobi Securities Exchange & Bloomberg. Returns are in respective local currencies.

Market Commentary

Global Markets: Developed markets rallied 4.5% during the month according to the MSCI World Index following the presidential win of Donald J. Trump. Likewise, US dollar strengthened with the (USD) index rising by 2%. Interest rates fell slightly with the US 3 month and 10yr notes dropping by 3bps and 2bps respectively.

In November 2024, the US Federal Reserve and the Bank of England cut rates by 25bps supported by a decline in inflation in September 2024. US core inflation and unemployment rates were stable at 3.3% and 4.1% in November relative to the previous month. Potential trade tariffs by President Trump on Canada, Mexico and China, coupled with potential fiscal stimulus in the US, which could result in inflationary pressures, are a key risk to global market performance.

Inflation: Kenya's inflation increased by 10bps to 2.8% in November 2024 driven by higher food and non-alcoholic beverage prices. We expect inflation to remain within the Central Bank of Kenya (CBK) target range of 2.5% and 7.5%. Uganda's inflation remained steady at 2.9% in November 2024 and is expected to stay within the Bank of Uganda's (BOU) average policy target of 5%.

In Tanzania, inflation declined to 3.0% from 3.1% due to lower food prices while Rwanda's inflation remained stable at 2.5%.

Currencies: The Kenya shilling depreciated by 40bps against US Dollar during the month corresponding to the global strengthening of the US Dollar. Similarly, Uganda shilling and the Rwandese Franc declined by 70-bps and a 100bps against the USD.

Kenya Contact Information:

Sanlam Investments East Africa Limited Africa Re Centre, 5th Floor, Hospital Rd, PO Box 67262, 00200 Nairobi, Kenya Telephone: +254 719 067 000 Website: www.sanlameastafrica.com

Uganda Contact Information:

Sanlam Investments East Africa Limited Workers House, 7th Floor, Pilkington Road, P.O Box 9831, Kampala, Uganda, Telephone: +256 771 452 573 Website: invest-ug.sanlameastafrica.com

Tanzania Contact Information:

Sanlam Investments East Africa Limited Amani Place, 5th Floor, Ohio Street, PO Box 4795, GPO, Dar es Salaam, Tanzania Telephone: +255 760 800 006 Website: invest-tz.sanlameastafrica.com

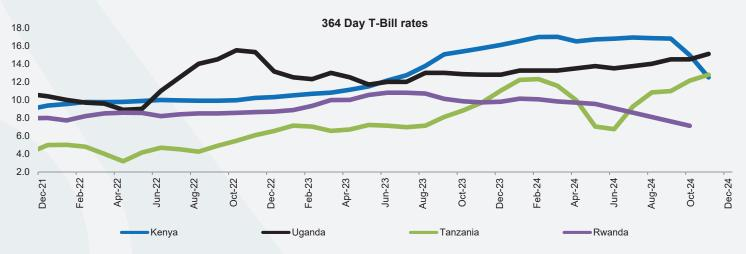


Sanlam Investments East Africa Limited

Market Commentary cont'd

The International Financial Institutions (IMF and the World Bank) have provided support to Kenya, improving dollar liquidity. FX reserves have increased significantly to USD 9.0 Bn (4.6 months of import cover), and the USD/KES exchange rate should remain well supported over short to medium term. The Tanzanian shilling appreciated by 2.6% against the USD owing to strong gold and crop exports and foreign exchange earnings from tourism.

Interest Rates: Iln November, interest rates in Kenya dropped significantly by an average of 1.7% across all tenors of the yield curve. The one-year paper declined by 3.0% over the month, to 12.49% a level last seen in June 2023 due to reduced local borrowing pressure, a stable currency and low inflationary pressures. Tanzania and Uganda rates increased to support their local currencies and address domestic borrowing needs.



Investor demand for Kenya fixed income assets has increased as seen in the last primary auction with Treasury bonds attaining a subscription of 133%, and Treasury bills 321% with investors eager to lock higher rates.

The Bank of Uganda (BOU) reopened 3-year, 10-year, and 20-year bonds, all of which were oversubscribed. The yield curve rose by 0.3% month-on-month. Meanwhile, the Bank of Tanzania reopened 20- and 25-year bonds, achieving average yields of 15.6% and 15.9%, respectively. The National Bank of Rwanda also reopened a 15-year bond, attracting a yield of 13.1%

Equities: The NSE All-Share Index dropped by 5.2% in November 2024 amid increased supply in the stock market. However, on a year-to-date basis, local stocks are up 21.1%, supported by resilient corporate earnings and improving macroeconomic conditions, which are boosting investor confidence. In the region, Uganda and Tanzania's stock markets also saw negative returns of 0.7% and 0.8%, respectively.

Outlook: As global monetary conditions continue to ease, Kenya's higher real yields could attract foreign investments. The high interest rates are expected to decline due to local monetary easing, stable exchange rates, and decreasing inflation. The KES is expected to remain stable at the current levels supported by sufficient FX reserves and a declining interest rate environment.

Kenya Contact Information:

Sanlam Investments East Africa Limited Africa Re Centre, 5th Floor, Hospital Rd, P.O Box 67262, 00200 Nairobi, Kenya Telephone: +254 719 067 000 Website: www.sanlameastafrica.com

Uganda Contact Information:

Sanlam Investments East Africa Limited Workers House, 7th Floor, Pilkington Road, P.O Box 9831, Kampala, Uganda, Telephone: +256 771 452 573 Website: invest-ug.sanlameastafrica.com

Tanzania Contact Information:

Sanlam Investments East Africa Limited Amani Place, 5th Floor, Ohio Street, PO Box 4795, GPO, Dar es Salaam, Tanzania Telephone: +255 760 800 006 Website: invest-tz sanlameastafrica.com



Important Information

- Basis points (bps) A basis point is a standard measure for interest rates and other percentages in finance, representing one-one hundredth of one percent.
- Central Bank Rate refers to the interest rate at which a nation's central bank lends money to domestic banks, often in the form of very short-term loans. The Central Bank may increase or decrease the discount rate to slow down or stimulate the economy
- Currencies: KES/USD refers to the Kenya Shilling exchange rate with the US Dollar. UGX/USD refers to the Uganda Shilling exchange rate with the US Dollar. TZS/USD refers to the Tanzania Shilling exchange rate with the US Dollar. RWF/USD refers to the Rwandese Franc exchange rate with the US Dollar.
- MSCI, the acronym stands for Morgan Stanley Capital International.
- MSCI World Index, is a broad global equity index that represents large and mid-cap equity performance across twenty-three developed markets countries. It covers approximately 85% of the free float-adjusted market capitalization in each country.
- The MSCI Emerging Markets Index is used to measure the financial performance of companies in fast-growing economies around the world. The index tracks mid-cap and large-cap stocks in 27 countries, dominated by Chinese, Taiwanese, and South Korean companies.
- NSE All Share Index, is a market cap-weighted index consisting of all the securities on the Nairobi Securities Exchange. Prices are based on the latest trade information from NSE's Automated Trading System.
- Purchasing Managers Index (PMI) is a measure of the prevailing direction of economic trends in manufacturing. The PMI is a weighted average of the following five indices: New Orders (30%), Output (25%), Employment (20%), Suppliers' Delivery Times (15%) and Stocks of Purchases (10%).
- Quarter to date (QTD) refers to the period beginning the first day of the current quarter up to the current date. QTD information is useful for analyzing business trends over time or comparing performance data to competitors or peers in the same industry.
- Rwanda Stock Exchange All Share Index is a market cap-weighted index that includes all non-domestic Rwanda listings.
- Sanlam 27 Share Index is a market cap-weighted index. The index universe is the Nairobi Securities Exchange. The index is managed by Sanlam Investments East Africa Limited.
- Tanzania Local Share Index is a market cap-weighted index. It includes only domestic listed companies.
- Tap Sale: A tap issue is a procedure that allows borrowers to sell bonds or other short-term debt instruments from past issues. The bonds are issued at their original face value, maturity, and coupon rate but are sold at the current market price. A tap issue is also referred to as a bond tap or tap sale.
- Uganda Local Share Index is a market cap-weighted index. It includes only domestic listed companies.
- Year to date (YTD) refers to the period beginning the first day of the current calendar year or fiscal year up to the current date. YTD information is useful for analyzing business trends over time or comparing performance data to competitors or peers in the same industry.
- Year-over-year (Y/Y) is a method of evaluating two or more measured events to compare the results at one period with those of a comparable period on an annualized basis

Kenya Contact Information:

Sanlam Investments East Africa Limited Africa Re Centre, 5th Floor, Hospital Rd P.O Box 67262, 00200 Nairobi, Kenya Telephone: +254 719 067 000 Website: www.sanlameastafrica.com

Uganda Contact Information:

Sanlam Investments East Africa Limited Workers House, 7th Floor, Pilkington Road P.O Box 9831, Kampala, Uganda Telephone: +256 771 452 573 Website: invest-ug.sanlameastafrica.com

Tanzania Contact Information:

Sanlam Investments East Africa Limited Amani Place, 5th Floor, Ohio Street, P.O Box 4795, GPO, Dar es Salaam, Tanzania Telephone: +255 760 800 006 Website: invest-tz.sanlameastafrica.com



Sanlam Investments East Africa Limited

Disclosure Statement

Sanlam Investments East Africa Limited ("the manager") is regulated by Capital Markets Authority in Kenya and Uganda to provide investment advisory and management services. The firm has been operational in Kenya since 1998 and in Uganda since 2004 and is a leading fund manager in the region with a strong record of accomplishment in service delivery and performance.

Readership: This document is intended solely for the addressee(s) and may not be redistributed without the prior written permission of Sanlam Investments East Africa. Its content may be confidential, proprietary, and/or contain trade secret information. The Sanlam Group and its subsidiaries are not responsible for any unlawful distribution of this document to any third parties, in whole or in part.

Opinions: Any opinions expressed in this document represent the views of the manager, are valid only as of the date indicated, and are subject to change without notice. There can be no guarantee any of the opinions expressed in this document or any underlying position will be maintained beyond the time this presentation is made. We are not soliciting or recommending any action based on this material. Although all reasonable steps have been taken to ensure the information on this presentation is accurate, neither the Sanlam Group, nor Sanlam Investments East Africa accept any responsibility for any claim, damages, loss, or expense, however it arises, out of or in connection with the information contained in this presentation. No member of Sanlam gives any representation, warranty, or undertaking, nor accepts any responsibility or liability as to the accuracy or validity of any of this information.

Risk Warning: All investments involve risk, including possible loss of principal. Past performance is not indicative of future results. If applicable, the offering document should be read for further details including the risk factors. Our investment management services relate to a variety of investments, each of which can fluctuate in value. The total return to the investor is made up of interest and/or dividends received, and any gain or loss made on the fair market value of any instrument. There may be times when fair market value cannot be determined due to the illiquidity of a security. Under such conditions, the manager will value the securities using a best practice pricing hierarchy. Investment risks vary between different types of instruments and the value of investments may fall suddenly and substantially when these risks materialize. In making an investment decision, prospective investors must also rely on their own examination of the merits and risks involved as part of their fiduciary duty to beneficial owners of assets.

Performance Notes: Past performance is not indicative of future results. There can be no assurance that any investment objective will be met. Benchmarks are used for illustrative purposes only, and any such references should not be understood to mean there would necessarily be a correlation between investment returns of any investment and any benchmark. Any referenced benchmark does not reflect fees and expenses associated with the active management of a portfolio. There is no assurance that any returns can be achieved, that the strategy will be successful or profitable for any investor, or that any industry views will come to pass. Actual investors may experience different results than other investors and any benchmark or model referenced.

Information is unaudited unless otherwise indicated, and any information from third-party sources is believed to be dependable, but Sanlam Investments East Africa cannot guarantee its accuracy or completeness.

Sanlam Investments East Africa forms part of the larger Sanlam Group and is subsidiary of Sanlam Emerging Markets, the business cluster responsible for the Sanlam Group's financial businesses in emerging markets outside South Africa. Within the Sanlam Group all entities are registered and authorized per local laws and regulations with the appropriate Regulatory Authorities. Further details on Sanlam's entities and their regulatory authorizations are available on request.

Kenya Contact Information:

Sanlam Investments East Africa Limited Africa Re Centre, 5th Floor, Hospital Rd, PO Box 67262, 00200 Nairobi, Kenya Telephone: +254 719 067 000 Website: www.sanlameastafrica.com

Uganda Contact Information:

Sanlam Investments East Africa Limited Workers House, 7th Floor, Pilkington Road, P.O Box 9831, Kampala, Uganda, Telephone: +256 771 452 573 Website: invest-ug.sanlameastafrica.com

Tanzania Contact Information:

Sanlam Investments East Africa Limited Amani Place, 5th Floor, Ohio Street, PO Box 4795, GPO, Dar es Salaam, Tanzania Telephone: +255 760 800 006 Website: invest-tz.sanlameastafrica.com